

Туре	
Project	
Catalog No.	





DESCRIPTION

INFINA™ is the next generation of high lumen output, specification grade, flexible lighting system that incorporates JESCO's exclusive, patent pending, constant current, Driverless AC LED technology* which operates directly off of line voltage - no additional power source required and no drivers to hide. With a run length of 150', the product can be dimmed with an ELV dimmer***. The product is mounted either in a channel or with snap-in mounting clips. INFINA™ is designed for dry, damp and wet locations. The LEDs are imbedded within a patent pending, flexible, optically clear thermoplastic jacket. For easy installation, JESCO offers a full complement of connectors.

FEATURES

- Provides up to 555 lm from 4.95W with an efficacy of 112 lm/W
- Patent pending constant current IC's provide uniform intensity over the entire run
- 3 Step Mac Adam LEDs
- JESCO's exculsive Driverless AC LED** technology incorporated within our patent pending, flexible, optically clear thermoplastic jacket provides for true 50,000 hours of operation with 70% lumen maintenance
- Line voltage No power supplies to hide
- Run length of 150 feet (4" increments)
- Rated for Indoor and Outdoor* applications
- High CRI of 80+
- Available in 2700K, 3000K, 4000K.*
- Mounts easily with snap-in clear plastic channel or mounting
- Hardwire mounting and terminating options, see page 2
- Plug and Play mounting and terminating options, see page 3

SERIES DL-AC-FLEX COLOR

27 – 2700K

30 - 3000K **40** - 4000K + Input and Output **Termination Options** (See Below)

3 Hard wire and 2 Plug & Play input options available.

Example: DL-AC-FLEX-30

- * Contact factory for custom colors
- ** Powered by Mag-LED
- *** Never exceed dimmer max wattage
- ♠ Plug & Play version only. ETL certified. Not submersible. Not intended for applications where water can puddle or product can be covered by snow.
- ◆ Nominal

SPECIFICATIONS

Input Voltage	120V AC		
Wattage	4.95 W per ft.		
ССТ	2700K 3000K 4000K		
Lumens* Efficacy	480 lm	500 lm	555 lm
Efficacy	97 lm/W	101 lm/W	112 lm/W
Power Factor	0.95		
Max run / Min run	150' / 4"		
Beam Angle	160°		
Fixture Life	50,000 hours		
Dimming	ELV ***		
Dimensions◆	7/8" W x 1/4" H		
Environment	Indoor/Outdoor* - dry, damp and wet		
Operating Temp.	–22°F to 122°F		
Certifications - Indoor	UL for Hard Wire applications		
Certifications - Indoor/ Outdoor	c-ETL-us for Plug and Play applications		
Warranty	5 Years. See published warranty terms for detailed information.		













DL-AC-FLEX (INFINA) Order Calculations Sheet



www.jescolighting.com support@jescolighting.com Tech Support: 855.592.0029 15 Harbor Park Drive Port Washington, NY 11050 Main Line: 800.527.7796

Fax Line: 855.265.5768

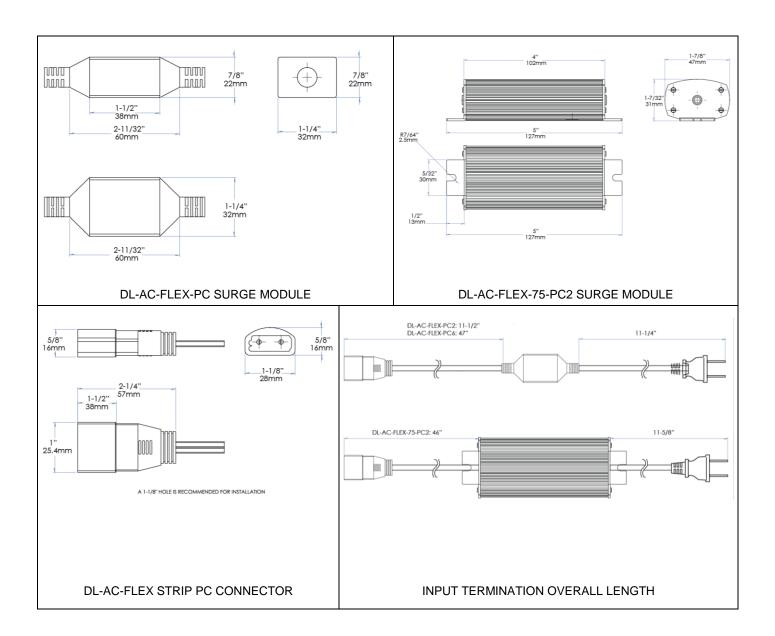
219 South 6th Ave City of Industry, CA 91746 Main Line: 855.654.0110 Fax Line: 626.333.2955

8/25/2015



Туре	
Project	
Catalog No.	

Components Dimensions

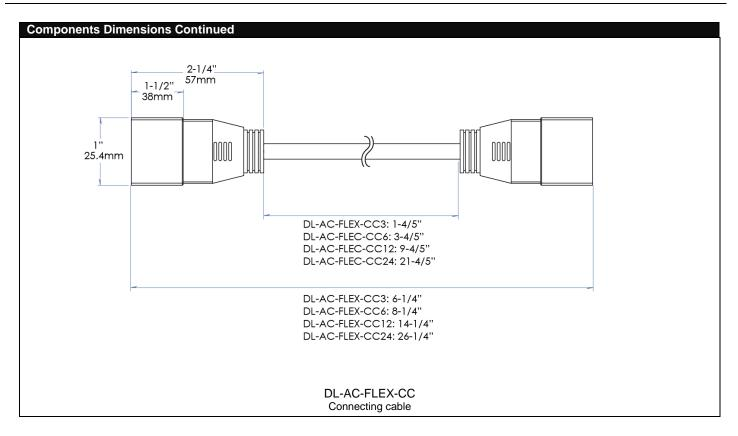


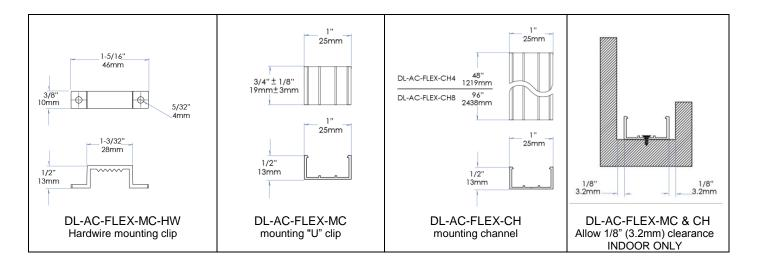


www.jescolighting.com support@jescolighting.com **Tech Support:** 855.592.0029 15 Harbor Park Drive Port Washington, NY 11050 **Main Line:** 800.527.7796 **Fax Line:** 855.265.5768 219 South 6th Ave City of Industry, CA 91746 **Main Line:** 855.654.0110 **Fax Line:** 626.333.2955



Туре	
Project	
Catalog No.	







www.jescolighting.com support@jescolighting.com **Tech Support:** 855.592.0029 15 Harbor Park Drive Port Washington, NY 11050 Main Line: 800.527.7796 Fax Line: 855.265.5768

219 South 6th Ave City of Industry, CA 91746 **Main Line:** 855.654.0110 **Fax Line:** 626.333.2955



Туре	
Project	
Catalog No.	

HARD WIRE OPTIONS



MOUNTING METHODS

	Doy't Number Description		
	Part Number	Description	
	DL-AC-FLEX-MC	Snap-in Mounting "U" Clip (Clear Plastic with UV inhibitors) Dims: ½" H x 1" W" x 1" L\$\int Recommended: 1 clip every 6"	
	DL-AC-FLEX-CH4	4' Mounting Channel (Clear Plastic with UV inhibitors) Dims: ½" H x 1" W x 48" L◆	
	DL-AC-FLEX-CH8	8' Mounting Channel (Clear Plastic with UV inhibitors) Dims: ½" H x 1" W x 96" L◆	
	DL-AC-FLEX-MC-HW REQUIRED FOR ALL HARDWIRE APPLICATIONS	Fixed mounting U Clip (Clear Plastic with UV inhibitors) 2 clips per section included Dims: ½" H x 3/8" W" x 1- 5/16" L◆	

TERMINATING OPTIONS^{††}

	Part Number	Description
	DL-AC-FLEX-HW	8' SJT cable with integral heat sink coverplate.
The state of the s	DL-AC-FLEX-HW-CNDT	Integral heat sink coverplate with connection to ½"Ø flexible aluminum conduit.
	DL-AC-FLEX-HW-RADJ	Integral heat sink coverplate with 90° connection to 3/4" rigid raceway.
	DL-AC-FLEX-CC3	3" Connecting Cable◆
	DL-AC-FLEX-CC6	6" Connecting Cable◆
	DL-AC-FLEX-CC12	12" Connecting Cable◆
	DL-AC-FLEX-CC24	24" Connecting Cable◆
	DL-AC-FLEX-EC	End Cap (clear) Note: End cap must be used at the end of each run.
♣Integral heat sink coverplate is made to fit on standard 4 inch square (double-gang) box.		
◆Nominal		

^{†+}Custom cut in precise 4" increments. Product is assembled to order and shipped.

Refer to installation instructions for complete details on use.

NOTE: COVERPLATE ASSEMBLY MUST BE USED IN CONJUNCTION WITH DL-AC-FLEX STRIP FOR ALL HARD WIRING APPLICATIONS.



www.jescolighting.com support@jescolighting.com **Tech Support:** 855.592.0029 15 Harbor Park Drive Port Washington, NY 11050 **Main Line:** 800.527.7796

Main Line: 800.527.7796 Fax Line: 855.265.5768

219 South 6th Ave City of Industry, CA 91746 **Main Line:** 855.654.0110 **Fax Line:** 626.333.2955

8/25/2015



Туре	
Project	
Catalog No.	

PLUG AND PLAY OPTIONS

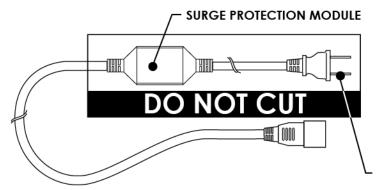


MOUNTING OPTIONS

	Part Number	Description
	DL-AC-FLEX-CH4	4' Mounting Channel (Clear Plastic with UV inhibitors) Dims: ½" H x 1" W x 48" L◆
	DL-AC-FLEX-CH8	8' Mounting Channel (Clear Plastic with UV inhibitors) Dims: ½" H x 1" W x 96" L◆
	DL-AC-FLEX-MC	Snap-in Mounting "U" Clip (Clear Plastic with UV inhibitors) Dims: ½" H x 1" W" x 1" L◆ Recommended: 1 clip every 4"

TERMINATION OPTIONS^{††}

	Part Number	Description
	DL-AC-FLEX-PC2	2' Cord and Power Plug with surge protection for runs < 75'
	DL-AC-FLEX-PC6	6' Cord and Power Plug with surge protection for runs < 75'
	DL-AC-FLEX-75-PC2	2' Power Plug with surge protection for runs > 75'
	DL-AC-FLEX-CC3	3" Connecting Cable◆
	DL-AC-FLEX-CC6	6" Connecting Cable◆
	DL-AC-FLEX-CC12	12" Connecting Cable◆
	DL-AC-FLEX-CC24	24" Connecting Cable◆
	DL-AC-FLEX-EC	End Cap (clear) Note: End cap must be used at the end of each run.
◆ Nominal		
t+Custom cut in precise 4" increments. Product is assembled to order and shipped.		



DL-AC-FLEX-PC2, DL-AC-FLEX-PC6 OR DL-AC-FLEX-75-PC2

Each power cable has a built-in surge protection module. Cutting the surge module off will result in voiding the product warranty and RISK OF ELECTRICAL SHOCK AND DAMAGING THE PRODUCT.

POLARIZED PLUG

Refer to installation instructions for complete details on use.





www.jescolighting.com support@jescolighting.com Tech Support: 855.592.0029

15 Harbor Park Drive Port Washington, NY 11050 Main Line: 800.527.7796 Fax Line: 855.265.5768

219 South 6th Ave City of Industry, CA 91746 Main Line: 855.654.0110

Fax Line: 626.333.2955



Туре	
Project	
Catalog No.	

IES FILE AVAILABLE:

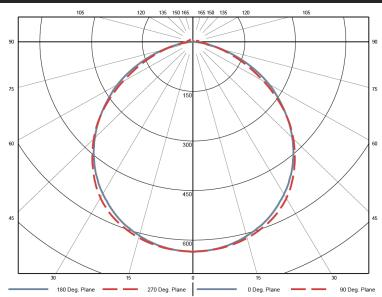






4000K

DISTRIBUTION - POLAR PLOT 3000K



Zone	Lumens	% of Luminaire
0-40	810	46.5%
0-60	1258	80.3%
0-90	1697	97.4%
90-180	45	2.6%

DISTRIBUTION - CONE OF LIGHT 3000K

	BEAM DIAMETER	FCD AT NADIR
4'	5.0'	39.8
6'	7.6'	17.7
8'	10.1'	9.9
10'	12.6'	6.4
12'	15.1'	4.4
14'	17.6'	3.3
16'	20.1'	2.5

Mounting	Footcandles	Diameter
Height (Feet)	at Nadir	(Feet)
4.00	39.8	5.04
6.00	17.7	7.56
8.00	9.94	10.1
10.0	6.36	12.6
12.0	4.42	15.1
14.0	3.25	17.6
16.0	2.49	20.1



www.jescolighting.com support@jescolighting.com **Tech Support:** 855.592.0029 15 Harbor Park Drive Port Washington, NY 11050 **Main Line:** 800.527.7796

Main Line: 800.527.7796 **Fax Line:** 855.265.5768

219 South 6th Ave City of Industry, CA 91746 **Main Line:** 855.654.0110 **Fax Line:** 626.333.2955

8/25/2015